


SEPARATING PEOPLE FROM HAZARDS

Rooftop Fall Protection Solutions





Kee® Safety

Rooftop Fall Protection: An Integrated Solution

When access to the entire roof is required, the safest, most comprehensive solution is a perimeter railing system that surrounds and protects all roof edges. Kee Guard® Safety Railing is the most common system we install - however, there are many additional hazards on your rooftop, and Kee Safety has an integrated solution to keep your workers safe while keeping you OH&S compliant.

Kee Safety: Your Fall Protection Experts

Kee Safety is the world's leading fall protection expert. We engineer, manufacture and install fall protection solutions that safely separate people from hazards. Our OH&S-compliant products and systems are third-party tested and trusted to ensure consistent performance at the highest level.

Rooftop Safety Audit: How do We Assess a Risk on Your Rooftop?

As fall protection experts we perform a critical analysis on your rooftop to identify the hazards where your workers are exposed to the greatest risk. This ensures that the most dangerous areas are protected immediately with state-of-the-art systems and OH&S compliant solutions.

 On-Site Analysis: Your rooftop assessment Survey Evaluation Report: Recognize the hazards Professional Installation: Nationwide network of certified integrators • System Certification: Ensure compliance • Follow-Up Inspection: Exceed regulatory requirements

OH&S Compliance: We Exceed the Standards

Safety and Compliance

- Exceed all current OH&S requirements
- Third-party tested

Durability

- Galvanized for long-lasting, dependable safety
- Corrosion-resistant, maintenance free components

Versatility

- Pre-fabricated, modular design
- Assemble or reconfigure on-site

Simplicity

- Installs easily with minimum tools
- No drilling, welding or special permits required

Customer-Focused

- Responsive regional sales team across North America
- Expertise in federal, provincial, and local compliance codes

1. Access Points:

- Kee Hatch® Access Guardrail
- Kee Gate® Self-Closing Safety Gate
- Kee Guard® for Ladder Access

2. Rooftop Openings

- Kee Dome® Skylight Railing
- Kee Cover® Skylight Screens

3. Unprotected Edges

- Kee Guard® Safety Rail
- Kee Guard® for Narrow Rooftop Spaces

keesafetv.ca 2

- Kee Guard® for Metal Roofs
- Kee Mark® Warning Line

Obstacles



How do We Assess Risk on the Rooftop?

Fall Protection Experts perform a critical analysis of the entire rooftop surface to identify the hazards where workers are exposed to the greatest risk. This ensures that the most dangerous areas are protected immediately with state-of-the-art fall protection systems and OH&S compliant solutions.

We assess risk based on two factors:

1. Severity of Injury:

In fall protection assessment, the severity of a fall-related injury is always assumed to be <u>life-threatening</u>, and therefore should be rated at a Level 5.

2. Likelihood:

The greatest predictor for the likelihood of an accident occurring is to review the <u>frequency</u> of exposure to the hazard on the roof.

3. RISK = SEVERITY x LIKELIHOOD

We prioritize our Risk Assessment based on the critical danger and how frequently workers are exposed.

LIKELIHOOD

	NEAR IMPOSSIBLE	UNLIKELY	POSSIBLE CHANCE	LIKELY	ALMOST CERTAIN
INSIGNIFICANT	1	2	3	4	5
MINOR INJURIES	2	4	6	8	10
NOTABLE INJURIES	3	6	9	12	15
MAJOR INJURIES	4	8	12	16	20
DEBILITATING INJURY DEATH	5	10	15	20	25

Critical Hazards: Address Immediately!

ACCESS ESS

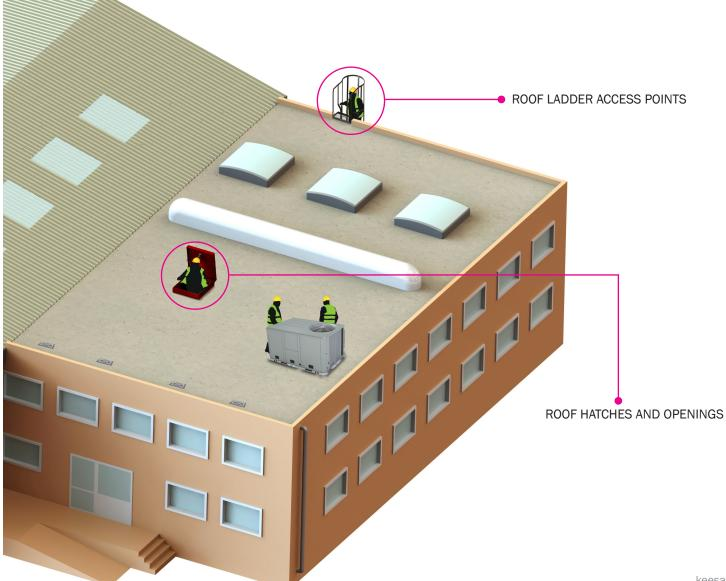
Identifying Danger Zones: Roof Access

Understand how workers get on and off the rooftop

When climbing up onto the rooftop to perform maintenance tasks and when exiting the work zone, there is a high potential to slip or fall. Providing safe egress and ingress for workers is critical.

Access Points

Access points are the most frequented hazard on any roof. Your workers are exposed to this risk twice every time they enter and exit to perform tasks. For example, if your worker is required to access the roof 8 times per year, they are exposed to the access hazard 16 times. All ladders and hatches must be secured with a self-closing gate and safety-compliant railing.



3 Fall Protection Solutions

Access Points

The Safety Solution for Roof Hatches

Kee Hatch is designed for safe egress and ingress through the roof hatch while the hatch is open. Our self-closing safety gate ensures perimeter protection and secures the entire opening.

Kee Hatch is designed as a complement to our Kee Guard Roof Edge Protection System and provides a complete OH&S compliant, durable, and long lasting solution. Kee Hatch is engineered in North America and meets the most stringent Canadian safety standards.



Opening to the Side of Hinges:

KH-FB-3054 Covers openings up to 120" long and 36"





KH-SS-3630 Covers openings up to 66" long.

Features

- · Simple design durability
- Flexible system to fit any hatch configuration
- Modular construction speeds installation
- Galvanized steel or Aluminum finish for corrosion resistance

Easy Integration

- · 7 versatile systems available to fit any hatch
- Compliments Kee Guard Roof Edge Protection
- Integrates easily with existing openings and ladderways

OH&S Compliant

- Exceeds OH&S requirements for railings
- Protects workers while hatch is open
- Safety Gate option ensures safety around the entire opening

Kee Guard® for Ladder Access

Provides permanent guardrail on either side of a fixed ladder with the added protection of a self-closing safety gate







Features

- Free-standing roof guardrail provides standard 10 feet on either side of the ladder
- Reversible self-closing gate
- Available as a kit
- · Galvanized steel finish
- Simple and quick to install

Benefits

- Forms continual protection from guardrail to the ladder stringer
- Safety Gate option ensures safety around the entire opening
- · Corrosion-resistant for long life
- Retro-fit solution for immediate compliance
- Easily clamps to existing ladders/cages


Access Points

Kee Gate® Standard Self-Closing Safety Gates

The Kee Gate range of self-closing safety gates provide permanent hazard protection for external and internal access applications. Spring-loaded to automatically close behind the user, Kee Gate maintains a safe environment and reduces the possibility for human error.

OH&S compliant Kee Gate are available in hot-dipped galvanized or powder coated safety yellow, are easily adjustable on site and accommodate a wide range of openings.





- Galvanized or Powder-Coated options
- Available in a full-range of sizes from 18 inches up to 48 inches wide
- · Fully adjustable on-site with basic hand tools
- Our Smallest 18" Kee Gate is adjustable to fit min. 16.5" to max. 20" widths.
- Our Largest 48" Kee Gate is adjustable to fit min. 46.5" to max. 50" widths.

Features

- Heavy duty, hot-dipped galvanized steel
- Powder coated or galvanized finish
- Spring-loaded to close automatically
- Perfect for rooftop, exterior, or indoor use
 Supplied with u-bolts for secure, quick assembly to existing structures and posts
- Additional fastener packs available

Easy Integration

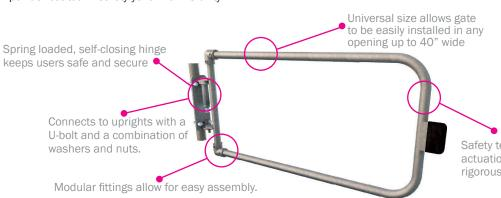
- Easily installed using simple hand tools
- Integrates into existing guardrails and customizable to fit your needs
- Available in 9 sizes from 18"- 48"
- Seamlessly mounts to all Kee Klamp or Kee Guard systems or retrofits to your existing system

OH&S Compliant

- Exceeds OH&S standards
- Cycle Tested to ensure quality
- Self-closing provides constant safety
- Durable, high quality solution

Kee Gate® Universal Self-Closing Safety Gates Universal Size for Easy Installation in Any Opening

Our Kee Gate Galvanized Universal Self-Closing Safety Gates are a fully-adjustable range of gates for use in industrial environments or rooftop applications. The spring-loaded hinge mechanism ensures that the gate will always close, maintaining a safe barrier to protect people when working at heights. Kee Gate are ideal for protecting openings, ladder/stair access points, roof hatches, walkways, or limiting access to industrial machinery and other restricted areas. Corrosion-resistant to stand up to the elements, Kee Gate are made from hot-dipped galvanized steel and can be powder-coated in safety yellow for visibility.







Safety tested to 50,000 actuations for the most rigorous environments

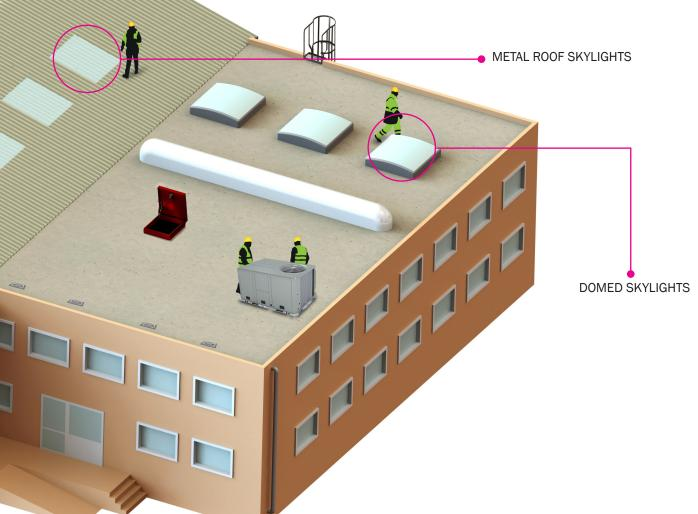
Identifying Danger Zones: Holes in the Roof

Skylights

Skylights present a danger for any individual on the rooftop. OH&S considers skylights to be the equivalent of a hole in the roof. Every skylight opening and roof hole must be guarded by a standard skylight screen or a standard railing on all exposed sides.

Rooftop Openings

Openings are often overlooked, but extremely critical to protect. A worker traversing the middle of the roof has a false sense of security when working far from the roof edge. If workers are carrying equipment, or focused on the job at hand, it is easy to misstep and fall through an opening. Statistically, more people fall through skylights than over the edge of the roof, which is why Kee Safety evaluates all rooftop openings as a serious risk concern. Preventing falls through skylights and roof openings is as simple as installing guardrails around the skylight perimeter or attaching protective screen coverings over the glazing.



Rooftop Openings

Free-Standing Skylight Guardrail: Kee Dome®

Kee Dome is a collective, free-standing, fall-protection solution for use around skylights, rooflights and domelights. The modular Kee Dome system allows contractors and maintenance crews to safely and easily access rooftops for repair and maintenance work without the risk of falling through glazed areas. The Kee Dome Skylight Guardrail System is completely free-standing, without risk of damage to the roof membrane.

Skylight Fall Protection

- Constructed of rigid galvanized pipe
- Kee Dome does not block light
- Simple customization

| Configuration |

- Includes upright posts, horizontal rails, and specialized corner connectors
- Bases made of recycled PVC.
- Upright posts lock into position within the base using clamping rings
- Exceeds OH&S requirements
- Completely free-standing
- No damage to the roof membrane

Installation

- Can fit any size skylight
- Installs easily using standard tools
- Kee Dome can be adapted to inclined roofs up to 5 degrees.
- When installing Kee Dome, all set screws should be tightened to 29 lbs/ft.

Kee Cover® Skylight Screens


Perfect for Curb Style skylight installations, Standing Seam metal roof skylights, and for Rib/Corrugated metal roof skylights. Complies to all OH&S standards for skylight fall protection. Available in galvanized or stainless steel, in a standard 4" x 4" grid.






Non-Penetrating Curb Style Screen: Model STS

- · Screen attaches to the outer frame
- No risk of leaking
- Minimum 12" wide x 12" Long
- Maximum 70" wide x 120" Long



Curb Style Screen: Model SRS

- · Metal screen rests on the roof surface
- Transfers impact of the fall load directly to the roof and not the skylight
- Cal-OH&S compliant
- Minimum 12" wide x 12" long
- Maximum 70" wide x 120" long



Standing Seam Screen: Model SCS

- · Clamps to the standing seam
- No penetration of roof or skylight
- 24" x 128" Long



Corrugated Screen: Model SSS

- Clamps directly to the metal rib
- Uses two support channels centered on the skylight for secure installation
- Fully customizable to fit your skylight
- 40" x 128" Flat

EDGES C

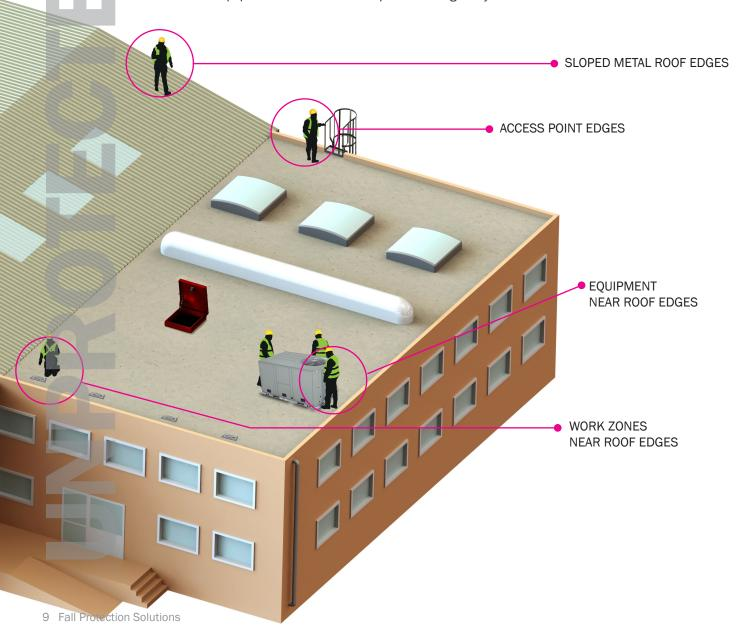
Identifying Danger Zones: Roof Edges

Protecting the Perimeter

When access to the entire roof is authorized, the safest, most comprehensive solution is a perimeter railing system that surrounds and protects all roof edges.

Sunprotected Edges

The edge of the roof is the most visible hazard, and typically the hazard most people want to protect first. Proximity to the roof edge is a significant factor in identifying the probability of an accident occurring. **OH&S Code states that if a worker can be exposed to a fall, then they must be protected.** Frequently, a worker's purpose for accessing the roof is to service a piece of equipment. Is the equipment too close to an unprotected edge on your roof?



SH NON

ZONE DEFENSE: Unprotected Edges

Safety standards have been updated to reflect industry fall protection requirements.

OH&S compliance codes are central to how we assess the rooftop during a Safety Audit.

When work is performed less than 6 feet (1.8 m) from the roof edge, OH&S allows for employers to protect its people by using a by a guardrail system, safety net system, travel restraint system, or personal fall arrest system.

When work is performed at least 6 feet (1.8 m) but less than 15 feet (4.6 m) from the roof edge, OH&S allows a guardrail system, safety net system, travel restraint system, or personal fall arrest system. The employer may use a designated area when performing work that is both infrequent and temporary.

When work is performed 15 feet (4.6 m) or more from the roof edge, the employer must: protect each employee from falling by a guardrail system, safety net system, travel restraint system, or personal fall arrest system or a designated area.

OH&S does not require the employer to provide any fall protection, <u>provided the work is both infrequent and temporary</u>; and implement and enforce a work rule prohibiting employees from going within 15 feet (4.6 m) of the roof edge without using fall protection in accordance with paragraphs (b)(13)(i) and (ii) of this section.

Definition of Infrequent and Temporary:

Infrequent means that the work is performed occasionally. Infrequent work is usually performed once a year, quarterly, or as needed.

Daily, regular, or routine tasks are not infrequent.

Temporary means that the work is brief or short. Temporary tasks

usually take less than two hours to complete and are not complicated.

3 Unprotected Edges

Kee Guard®: The Most Trusted Name in Safety Railing

On a flat or low slope roof, a protected perimeter limits access to the leading edge. Installing a modular, free-standing railing system that does not penetrate the roof membrane provides a permanent, safe and dependable barrier for the roof edge. Kee Guard railing systems are OH&S compliant and third-party tested for reliability.

Kee Guard® Features

- Modular component system for multiple configurations
- Adaptable to varying angles and radius edges
- Accommodates ladders, equipment and rooftop obstructions
- Simple counterbalance construction made from 100% recycled PVC
- Durable galvanized finish is corrosion resistant
- Available in a full range of powder coated RAL colors

Kee Guard® Benefits

- Non-penetrating solution roof membrane will not leak
- Passive barrier that protects all personnel; no training required
- Integrates easily with your current fall protection products
- · Lower installation cost than fabricated pipe
- No rooftop parapet required

Installing Kee Guard®

- Kee Guard Roof Edge Fall Protection System includes pipe railings, uprights, bases, counterweights and fittings
- · No specialized labor or work permits, no welding
- Tools required: torque wrench or hex key



5 Unprotected Edges

Kee Guard® Safety Railings for Metal Roofs

- · Kee Guard for Metal Roofs provides a smart solution for metal profile and standing seam roofs
- Perfect for metal roofs up to a 45 degree pitch
- Available in hot dipped galvanized steel or aluminium finishes
- · Corrosion resistant, minimum maintenance
- · Exceeds OH&S standards for safety



Installation

- Easily installed with basic tools
- No welding, bending or threading on site
- Base plates for standing seam roofs attach using a non-penetrative 2-part clamp system
- Bases for metal profile roofs are secured using rivets and sealing strip to maintain roof integrity



- Components are adaptable to meet unique design requirements and non-standard roof applications
- Horizontal baseplates are custom fabricated to meet the exact specifications of your metal roof

Kee Guard® Safety Railing for Narrow Rooftop Spaces

On a flat or low slope roof, a protected perimeter limits access to the leading edge. Installing a modular, free-standing railing system that does not penetrate the roof membrane provides a permanent, safe and dependable barrier for the roof edge. Kee Guard railing systems are OH&S compliant and third-party tested for reliability.

Benefits

- Meets OH&S regulations for fall protection with a temporary, portable railing system
- All guardrail components are galvanized for extreme durability
- Base weights constructed from recycled PVC for long life and no rusting
- Modular design or fast assembly using a

Engineering

- Strong, galvanized finish
- Powder coating in Safety Yellow is available
- 98 lb. base ensures stability
- Base weights incorporate comfortable carrying handles for easy portability
- Complete with slots for optional toeboard





11 Fall Protection Solutions

Counterbalance

The Physics of Cantilever Design. Modular and durable, our component-based solution uses counter-weight engineering. The simple cantilever principle provides unrivalled strength and safety. The heavy-duty Kee Guard bases are manufactured using molded, 100% recycled PVC. Each 30 pound base is positioned at specific intervals to create a stable, protective barrier on the rooftop.

3 Unprotected Edges

Kee Guard® Foldable Safety Guardrail

Installing this hinged version of our standard Kee Guard safety railing, allows the guardrail to be easily lifted into place when work is in progress and then quickly folded back down when work is finished. A simple locking pin is all that needs to be removed from the base fitting to allow the hinge to pivot. This main fitting can only pivot in one direction for safety with no possibility of the guardrail folding the wrong way.

- Foldable roof edge protection system: folds down when not in use
- Maintains a buildings aesthetic along the roof line
- Recycled PVC base weights do not penetrate the roof surface
- · Available in galvanized steel or aluminium finish for corrosion resistance
- · Meets OH&S standards for safety as long as the worker is tied off while lifting the guardrail into place
- Designed for use on roof slopes up to 5°







Locking pin allows the guardrail to pivot.

Kee Mark® Warning Line

Kee Mark is a sturdy, freestanding warning line solution that is durable and cost effective for both interior and exterior settings. Portable Kee Mark is engineered to stand its ground, job site after job site. Meets OH&S standard for warning lines.

Features

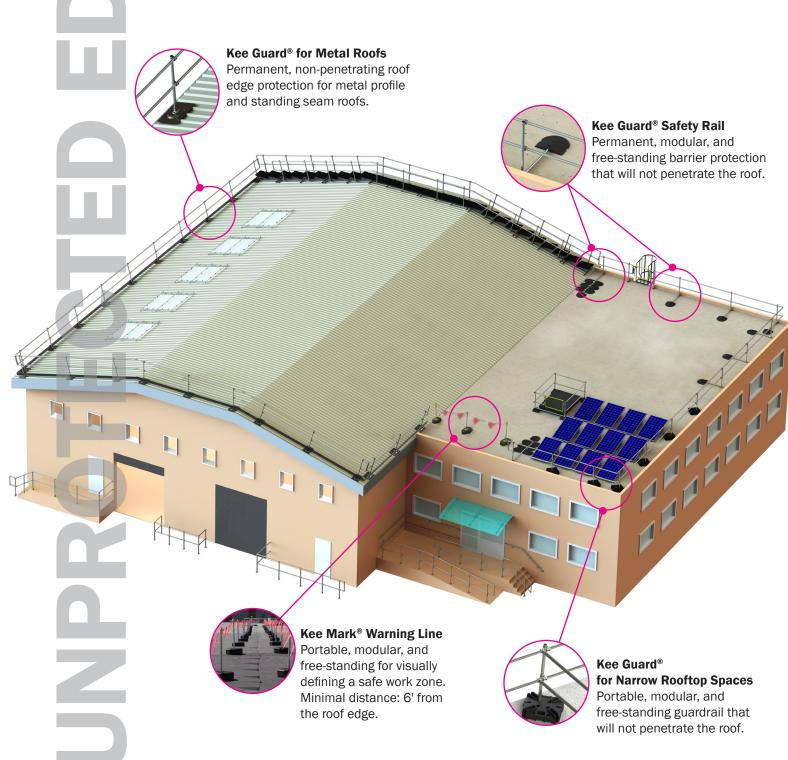
- Modular, free-standing system
- Simple, modular design uses trusted and tested galvanized Kee Klamp components
- Heavy-duty rubber bases have easy-grip handles
- Stainless steel cable is vinyl coated in safety yellow for greater visibility and long-term use
- Heavy-duty nylon flags available in Safety Yellow or Safety Orange

Benefits

- Quick set-up for easy installation
- Corrosion-resistant components and uprights stay in place with a hidden set screw
- · Solid, dependable bases store easily
- Stainless steel shackles make adjusting the formation quick and easy



One Goal. Diverse Options: Protecting the Roof Edge Use Multiple Solutions to Secure the Perimeter Every rooftop is different. Using a hybrid guardrail system to protect workers from the frequent and infrequent hazards will provide OH&S compliance and peace of mind on the rooftop.



The Hierarchy of Fall Protection

Smarter Solutions for Rooftop Safety

A truly comprehensive rooftop solution follows the Hierarchy of Fall Protection, the gold-standard of safety procedures. An expert starts by inspecting the roof site for potential fall hazards. From there, a complete system solution and recommendations that descend down the four levels of the hierarchy-from simple, sensible approaches for eliminating risks all the way down to lifesaving personal protection systems.

Collective Systems require no additional training to use. Work Restraint and Fall Arrest Systems both require a high level of user competency, training and additional inspection to be used effectively.

ELIMINATE HAZARDS

The preferred solution to all fall hazards is elimination of the danger.

Highest Risk Mitigation

COLLECTIVE

This solution "collectively" protects everyone. Rooftop perimeter guardrail is the most common example of collective fall protection



WORK RESTRAINT

Prevents a fall from occurring by using personal fall arrest equipment so that the user cannot reach the roof edge







FALL ARREST SYSTEM

A fall is possible. but the fall is "arrested" or interrupted within an acceptable force and fall distance



Lowest Risk Mitigation

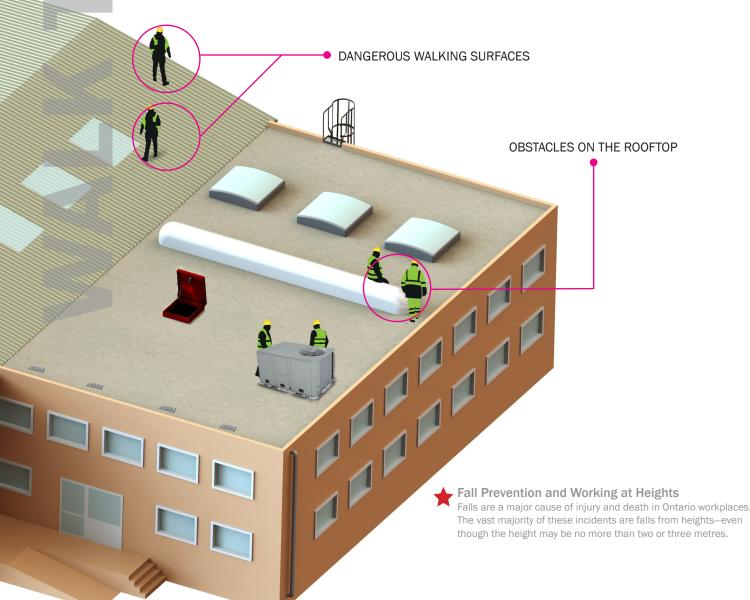
Identifying Danger Zones: Dangerous Walking Surfaces

Obstacles on the Rooftop often Hinder Access to Work Zones

Rooftop safety includes providing a safe and efficient path across the rooftop to reach drains, HVAC units or other equipment that requires maintenance. Hazards include obstructed routes and changes in roof level where slips, trips and falls are likely.

Obstacles and Dangerous Walking Surfaces

Understanding the path your workers take across the roof is necessary for a complete fall protection assessment. Obstacles on the roof force workers to unsafely climb over or step around the obstruction, often placing workers at risk by walking too close to the roof edge. If you would not allow a trip and fall hazard inside your facility, why allow one on your facility?



4 Walking the Roof: 2 Safety Solutions in 1 Integrated System

Kee Walk® Roof Walkway with Guardrail

OH&S compliant rooftop walkway with integrated safety railing is suitable for all roof types. Preserves the rooftop from foot traffic damage by uniformly distributing the pedestrian load over its route. Accommodates roof slopes up to 35° and provides safe rooftop access in all weather conditions.

Here's the Pitch

Up to 35° Roof Slope.

Kee Walk is engineered for all roof types including pitched metal profile and standing seam roofs up to a 35° slope.

Stands Up to the Elements

Dependable when the Weather Isn't.

Accessing sloped roofs presents a challenge especially in wet, windy or snowy conditions. Kee Walk is the fall protection solution wherever sloped rooftops meet inclement weather. Anti-slip treads and corrosion-resistant guardrail provide a durable, safe access solution in any environment.

Stays the Course

Walk It. Climb It. Traverse It.

When accessing the roof on a slope, climbing up or traversing an uneven surface, Kee Walk provides a level pathway over a dedicated course. This preserves the rooftop from damage by uniformly distributing the pedestrian load over its route.

Walk this Way

Single or Dual-Sided Handrail

Our corrosion-resistant guardrail can be installed on one or both sides of the Kee Walk platforms. The option to integrate a single or dual handrail system provides a robust and versatile safe access solution.









Kee Walk Features

- Engineered for use on all roofing systems
- Accommodates sloped roofs up to 35° pitch
- · Load-tested for compliance
- Slip-resistant treads available in standard Nylon grating
- Customizable design is adjustable to fit any rooftop

Kee Walk Benefits

- Non-penetrating solution roof membrane will not leak
- Protects metal roofs from damage by foot traffic
- Collective system: protects all personnel; no training required
- Cost-effective: combining a defined pathway with Kee Guard handrail
- Integrates easily with our fall protection products including Kee Line Horizontal Lifelines and Kee Step Rooftop Crossovers to form a complete rooftop fall protection solution

Installing Kee Walk

- Walkway modules supplied as 5 foot and 10 foot pre-assembled sections
- Guardrail can be installed on one or both sides of Kee Walk
- Modular galvanized steel guardrail for easy and fast on-site installation
- Available as a retrofit onto your existing Kee Walk system or installed as a new fall protection solution on your rooftop
- · Professional installation services available

4 Walking the Roof: Safe Access Platforms and Step-Overs

Kee Step[®] Rooftop Crossovers

Providing Safe Access Over Rooftop Obstructions and Changes in Level







Kee Step Rooftop Crossovers provide a safe route over objects and obstructions on the rooftop. Accommodates metal profile, standing seam and other roof styles without penetrating the roof membrane.

Platform Features

- Available in Aluminum or Galvanized Steel for long lasting protection
- Modular system is fully customizable
- Slip-resistant treads

Platform Benefits

- Excellent strength and corrosion resistance
- Non-penetrating system: no roof leaks
- Modular components for easy installation
- · Approved for all roof types





- Flooring: high grade nylon treads, checker plate or grating
- · Base Feet: Roof mounted, fixed feet, or a combination of both
- Platform Size: Variable heights, variable lengths customizable

OH&S Compliant

Safe Access Platforms are designed and constructed to meet OH&S safety standards for rooftop fall protection.

Delivery and Installation

All Kee Safety custom-designed platforms are delivered with detailed drawings clearly showing how the platform is assembled for the highest level of safety.

The full range of components, railing, stair treads, flooring and toe boards are in-stock for fast delivery. Smaller platforms can be delivered fully assembled (upon request) and will only require a routine inspection before use.

Larger platforms can be delivered semi-assembled in modular sections or as components in a flat pack container. Kee Safety professional installers will assemble the platform in position on the roof site for you (upon request).





Kee Step® Mini Stepover

Provides easy navigation over conduit, pipe work and other low roof obstacles with non-slip treads for durability in any weather and weighted bases for optimal stability. Quick set up and minimal site disruption.

Identifying Danger Zones: Personal Fall Protection

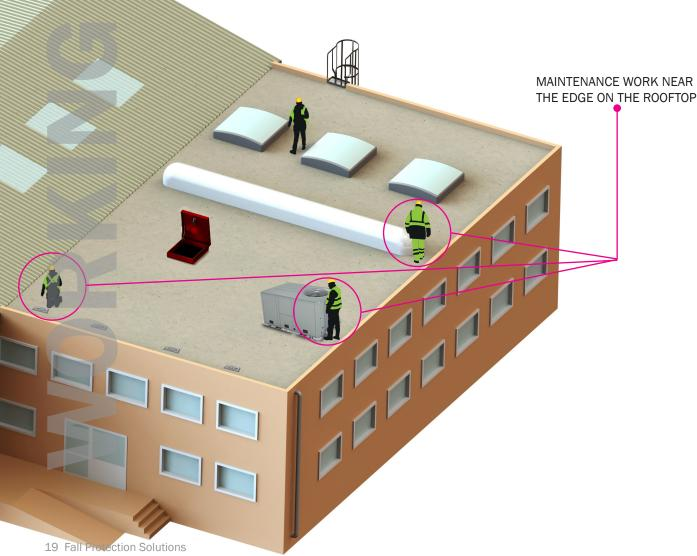
Anchor Points for Travel Restraint or Fall Arrest

In a Fall Restraint system the roof anchor is used as part of a complete fall protection system. Such systems typically include a full body harness and a lanyard or restraint line to prohibit the user from reaching the leading edge of the roof.

Working Safely at Height: Roof Anchors

Anchor Points and Anchorage Systems are designed to provide workers with freedom of movement on the rooftop while securely attached to the anchor point at all times.

"Anchorages used for attachment of personal fall arrest equipment shall be independent of any anchorage being used to support or suspend platforms and capable of supporting at least 5,000 pounds (22.2 kN) per employee attached, or shall be designed, installed, and used as follows: as part of a complete personal fall arrest system which maintains a safety factor of at least two; and under the supervision of a qualified person."



Working at Height: Versatile Roof Anchors

Kee Post® Permanent Roof Anchor Rooftop Solutions for Safe Building Maintenance and Fall Protection

Kee Post offers a straightforward solution for securing workers to the building's structure, enhancing safety during maintenance activities. Its modular design and flexibility cater to a broad spectrum of applications, from supporting suspended platforms to providing direct fall protection and integrating with horizontal lifelines.

Variety of Applications

- Suspended Platforms
- Window Washing Operations
- **Equipment Tie-Back**
- Fall Protection
- Horizontal Lifelines

Why Kee Post®?

Offers a variety of options

Reliable construction

Engineered performance

Adjustable

Compliant

Versatile

Multiple Roof Types

- Flat or Low-Slope Roofs
- BUR Membrane System
- Single-Ply Membrane
- Modified Bitumen
- Green Roofs
- Metal Roofs: with underlying structures of steel, concrete or wood

A Variety of Applications



Tieback anchor



Single point anchor



Lifeline anchor

Anchor Post Options

HEIGHT











Compliance Assured

Our in-house team of structural engineers leverages cutting-edge techniques within our advanced testing facility to ensure Kee Post meets and exceeds CSA, OSHA, and ANSI standards.

- · CSA Z259.15
- · OSHA 1926.502
- · ANSI Z359.18
- · Cal-OSHA Title 8 3291 (for Cal-OSHA Range)

4. BASE FIX













* UBG = U Bar Galvanized









5 Working at Height: Horizontal Lifelines

Kee Line® The Engineered Lifeline Solution

The Kee Line horizontal lifeline system is designed to provide workers with freedom of movement on the rooftop while securely attached to the lifeline at all times. Engineered for multiple roof types, Kee Line is a flexible, cost effective system for working at height and its easy installation accommodates corners and varying building shapes to maintain safety at the highest level,

Reliable Performance

- · Rigorously tested on built roofs
- · Endorsed by 3rd-party safety validation
- OH&S compliant engineering

Simple Design

- Complete freedom of movement on the rooftop
- Workers are securely attached to the lifeline at all times
- Open design nothing "hidden" in a closed container

Easy Integration

- · Engineered for multiple roof types
- Allows spans of up to 39' between posts
- · Can be utilized by up to three users at any one time


Cost Effective

- Components are corrosion-resistant for low maintenance
- Can be mounted directly to concrete, steel, brick or stonework

Kee Line® Innovative Upright Post System

· Fast, easy installation





5 Working at Height: Intelligent Engineering

Kee Line® Calculator*: Get On Line

Kee Line Training provides your company with primary access to the new on-site Kee Line Calculator. This cutting-edge web application is securely hosted online and provides you with real-time engineering calculations on any HLL layout. The digital program offers a mobile-optimized architecture making it the perfect tool for immediate design verification in the field, instantly creating a bill of materials and providing pricing for your company.

Work with Confidence

Technical Information Package: Peace of Mind

Ensures the system is compliant with OH&S and ANSI regulations and is part of a complete personal fall arrest system that maintains a safety factor of at least two.

Price Competitive

Optimized System. Minimal Components.

Materials list immediately generated within the Calculator.

In-Stock Inventory

Low Lead Times. Increased Productivity.

Keeping inventory in-stock means prompt delivery with no down time waiting for materials.

Technically Superior

Absorbs Energy. Minimizes Impact.

Energy absorber is calibrated to impart lower forces into the system in a fall.

* Available exclusively to trained Kee Safety Integrators.

Kee Line incorporates a cutting-edge post and base plate design for use on membrane roofs.

By utilizing the same range of brackets as standard roof systems, Kee Line can be installed quickly and easily.











21 Fall Protection Solutions

5 Working at Height:

Deadweight Anchor Systems for Flexible Safety Lines


Kee Line® Non-penetrating Lifeline

Kee Line is a system of deadweight anchor devices that supports flexible safety line at each anchor.

It is intended for use on flat roofs, in temporary situations, or where it is preferable that penetration of the roof surface be avoided and a larger area of the roof needs fall protection.

The system can be used on multiple roof surfaces in wet or dry conditions.











Features

- · Rubber molded weights prevent rubber pads peeling at edges
- · Does not penetrate roof surface
- Galvanized to ISO 1461
- · Base weights fully encased in rubber molding

Permitted Number of Users

- Fall Restraint: Up to 2+ users may be attached at any one time
- Restraint option must ensure that it is not possible for user to approach within 20 inches of a roof edge or other opening*
- Special configurations can allow for additional users at an extra cost
- Fall Arrest options available at an additional cost
- * For minimum edge distance and minimum free fall distance please contact Kee Safety's technical department.

5 Working at Height:

Deadweight Anchor Systems

Our portable deadweight anchor systems provide personal fall protection for working safely on the roof. Kee Anchor® fall restraint systems are designed for use where installation of passive fall protection systems are not applicable or where permanent anchor devices are not viable.

Kee Anchor® Tieoff Point

Kee Anchor is a mobile, deadweight anchor system for use on roofs up to 5 degree pitch.

The quick-to-assemble system features a central pedestal attachment point which raises the height where the arrest force is applied.

This personal fall protection system is designed for use in specific, designated work zone areas on the rooftop.

The system can be used on multiple roof surfaces in wet or dry conditions, including:

• Single Ply Membrane • Asphalt • Mineral Felt • Concrete • Stone Chippings (Brushed)









Features

- Fall restraint for up to 2 workers
- Restraint option must ensure that it is not possible for user to approach within 20 inches of a roof edge or other opening
- Rubber-molded bases are engineered to maximize grip
- Corrosion-free: galvanized to BS EN ISO 1461 standards
- Raised central pedestal reduces distance of travel during a fall arrest event

|Versatility

- For use on roofs up to 5-degree pitch
- Non-penetrating, portable solution
- Modular deadweight system is easy to install
- Safe solution in wet or dry conditions
- Suitable for multiple roof types

Using an Integrated Solution:

A Complete Rooftop Fall Protection System

Kee Guard®

Non-penetrating guardrail for all metal roof types including standing seam and metal profile for safety at the highest level.

Kee Cover®

Skylights are considered a hole in the roof - an OH&S safety hazard. The unique construction and mounting design allow the Kee Cover to be attached without penetration, maintaining the integrity of the roof and the skylight.

Kee Hatch®

A safety access and railing system designed for secure egress/ingress through a dedicated roof hatch.

Kee Guard®

Provides permanent protection for any openings, ladder/stair access points, roof hatches and restricted areas, where access for roof maintenance is required.

Kee Dome®

A free-standing, modular solution deployed around skylights, roof lights and dome lights, allowing access to rooftops without the hazard of falling through glazed areas.

Kee Step®

When obstacles exist on the rooftop (piping, ventilation systems, partitions between buildings or level changes) SAPs an be custom designed to provide safe access over those hazards.

Kee Guard®

On a flat roof, a protected perimeter limits access to the leading edge. Installing a modular, free-standing railing system that does not penetrate the roof membrane provides a safe barrier to the roof edge.

Kee Walk® On a standing seam metal roof, or metal profile roof,

a level walkway system provides a safe, anti-slip surface to avoid tripping over the seams, crowns and valleys.

Kee Walk® with Guardrail

Kee Walk with integrated Guardrail provides sturdy handrail support securely attached to non-slip treads for dependable foot traction and balance where roof surfaces are uneven or slippery

Kee Anchor®

A modular, dead-weight anchor fall prevention system, used with personal fall protection equipment, allows for safe freedom of movement around the roof space.

Kee Line®

Horizontal safety lines provide continuous protection when working at heights. Our 39-foot system accommodates up to 3 users and can be mounted either directly onto the roof surface or on to the building structure.

Training:

Even a well-planned fall protection program will fail if personnel on the job do not use the equipment provided—or do not use it correctly. Training all workers on the proper use of safety products and systems is imperative to a successful fall protection strategy.

IRATA Rope Access

The IRATA training regime delivers high quality rope access technicians working to a safety creed and a proven syllabus. It enables its work force to follow a progressive route of personal development that can culminate in expertise that includes management and supervisory skills, high grade safety and rescue capabilities.

SPRAT

A SPRAT certification provides instant recognition and credibility for the Technicians who carry it, and the companies who invest in it. In turn, companies that hire rope access services will look for the SPRAT certification, and will know you offer the industry's best in technical achievement.

Working at Height Course

This course covers the use of fall protection equipment when working at height. The course provides you with the relevant skills, knowledge and competence to work at height safely using fall protection equipment.

PFPE Competent Inspector Training

This course is intended for people who will be carrying out thorough examinations on Personal Fall Protective Equipment. Current legislation requires personal fall protective equipment to be thoroughly examined by a complete person.

Harness & Lanyard Course

Harness & Lanyard Course provides skills, knowledge and competence to select and use the correct harness and lanyard for the work task.

Anchor Bolt Installation & Testing

This course will cover the roles and responsibilities for the system design, installer, inspector, and user, Also, it covers correct installation, testing, certifying, maintenance, and inspection of anchor devices.

Rescue After A Fall Training

To provide an overview of the legal requirements for working at height rescue, carry out pre-use checks on equipment, to use rescue equipment correctly and to carry out a rescue using the specified rescue equipment.

Horizontal Lifeline Installation & Testing

The candidate will be able to demonstrate knowledge, understanding and practical application of the hierarchy of controls as well as PPE equipment selection to be used in conjunction with Horizontal lifelines.

Visit our website to check all available training courses: https://www.keesafety.ca/services/training











^{*} Course available on our Kee Safety Training Centre located in Calgary - AB.

Canadian Centre for Occupational Health and Safety

When is Fall Protection Required?

https://www.ccohs.ca/oshanswers/hsprograms/fall%20protection_legislation.html



Most jurisdictions require the use of specific fall protection measures before, or in addition to, personal protective equipment (PPE). These measures generally include the use of some of the following:

- fixed barriers (e.g., handrails, guardrails)
- surface opening protection (e.g., covers, guardrails, etc.)
- warning barriers/control zones
- fall or travel restraint systems (i.e., a system to prevent a worker from falling from a work position, or from travelling to an unguarded edge from which the worker could fall)
- fall containment system (e.g., safety nets)
- fall arrest systems (i.e., a system that will stop a worker's fall before the worker hits the surface below)

Occupational health and safety laws generally require action when a worker has the potential to fall about 3 metres (10 feet). In most cases, fall protection is required when:

- other means of fall protection are not available or possible, such as guardrails
- working at a height of 3 metres or more (permanent and/or temporary work areas)
- working at a height of less than 3 metres when the surface below could cause a greater injury than just the fall
- a worker may fall through an opening in the work surface
- it is determined that fall protection is necessary

What are the sources of legislation regarding fall protection?

Federal [Canada] Canada Occupational Safety and Health Regulations, SOR/86-304, Sections 12.01 to 12.09

Alberta Occupational Health and Safety Code, 191/2021 Part 9, Fall Protection Sections 138 - 161

British Columbia Occupational Health and Safety Regulations, B.C. Reg. 296/97 Part 11, Fall Protection, Sections 11.1 to 11.10

Manitoba Workplace Safety and Health Regulation, Man. Reg. 217/2006 Part 14, Fall Protection, Sections 14.1 to 14.29

New Brunswick General Regulation -N.B. Reg. 91-191 Part VII, Protective Equipment, Sections 49 - 51

Newfoundland and Labrador Occupational Health and Safety Regulations, 2012, N.L.R. 5/12 Part X, Fall Protection, Sections 138 to 146

Northwest Territories Occupational Health and Safety Regulations, R-039-2015 Part 7, Personal Protective Equipment, Sections 103 to 109 and Part 9 Safeguards, storage, warning signs and signals, Sections 118 to 124

Nova Scotia Workplace Health and Safety Regulations, N.S. Reg. 52/2013 Part 21. Fall Protection, Sections 21,1 to 21.4

Nunavut Occupational Health and Safety Regulations. R-039-2015, Part 7 Sections 104 to 109, and Part 9, Sections 118 to 122

Ontario Construction Projects, O. Reg. 213/91 Sections 26 - 26.9 and Industrial Establishments, R.R.O. 1990, Reg. 851 Section 85

Prince Edward Island Fall Protection Regulations, EC2004-633

Quebec Regulation respecting occupational health and safety, O.C. 885-2001 Division XXX, Means and Equipment for Individual and Group Protection Sections 347 - 354.1 And Safety Code for the construction industry R.R.Q. 1981, c. S-2.1, r. 6 Division II, General Provisions Sections 2.9.1 to 2.9.3, Safety measures

Saskatchewan Occupational Health and Safety Regulations, 2020 Sections 9-2 - 9-5

Yukon Occupational Health and Safety Regulation, O.I.C. 2006/178 Protective Equipment and Clothing - Fall Arrest Sections 1.37 to 1.43

Find more information from CCOHS about fall protection and working at heights:

https://www.ccohs.ca/oshanswers/hsprograms/fall%20protection_legislation.html

- Fall Protection Fall Protection Plan (General): https://www.ccohs.ca/oshanswers/hsprograms/fall%20protection_general.html
- Fall Protection Travel Restraint System: https://www.ccohs.ca/oshanswers/prevention/ppe/travel_restraint.html
- · Body Belts, Harnesses and Lanyards: https://www.ccohs.ca/oshanswers/prevention/ppe/belts.html
- Fall Protection Guardrails: https://www.ccohs.ca/oshanswers/hsprograms/fall%20protection_guardrails.html

Kee Safety, Ltd.: Your Fall Protection Experts



Kee Safety, Ltd. is the leading expert and global manufacturer of safety components and fall protection systems. We are fully committed to Separating People from Hazards.

Established in 1934, Kee Safety has a proud history of engineering, manufacturing, and supplying the most trusted fall protection solutions, safety railing systems, and safe access equipment for working at height.

Benefits of Working with Kee Safety

Full Solution Provider

Kee Safety has an extensive range of fall protection solutions which ensures that you benefit from our comprehensive product range. Our trained industry specialists can assist from concept to project completion.

Nationwide Coverage

Kee Safety has a team of regional experts located strategically throughout Canada. Any rooftop in North America is easily accessible to our team, ensuring prompt service and the ability to provide personal and expert service quickly and effectively.

Expert Team

Our Regional Sales Team is fully trained in OH&S compliance and we prioritize these safety standards to solve your rooftop fall protection concerns. This expertise and industry knowledge provides you with a comprehensive fall protection system that reduces risk and saves lives.

Personalized Customer Service

Our staff are here to assist you in every aspects of your project with no question too big or too small. We work closely with you to ensure the design of our systems meet your needs and ensure the safety of your staff,contractors and your facility while adhering to OH&S and local safety requirements. Kee Safety is committed to working in partnership with you from initial inspection and assessment to system installation and service requirements throughout the life of the fall protection systems.

Quick Response Time

We understand that responding to your clients with immediacy is important. We are committed to providing first-class service, with prompt turnaround on quotes, and timely product availability.

Engineering and Technology

As a Kee Safety customer, you receive exclusive access to our Engineering Team for your projects. We can provide a complete review of your layouts, supply detailed installation drawings, expert technical advice and customized solutions to address the specific safety challenges on your rooftop.

Product Training

In accordance with the requirements of OH&S, employers are responsible for ensuring all employees are properly trained to safely use the fall protection products and systems. Kee Safety offers training classes and solutions to help promote safety at your facility.

Product training is free and includes:

- Product Introductions
- On-site Demonstrations
- Comprehensive Installation Training

Comprehensive Rooftop Safety Audit

Kee Safety fall protection experts perform a critical analysis of the entire rooftop surface to identify the hazards where workers are exposed to the greatest risk. This ensures that the most dangerous areas are protected immediately with state-of-the-art fall protection systems and OH&S compliant solutions. This is a FREE SERVICE designed to provide you with an assessment to ensure worker safety and prevent the risk of falls.

keesafety.ca 27 keesafety.ca 28





Head Office Ontario

40 North Rivermede Road, Units 6 - 7 Concord, Ontario L4K 2H3

Regional Office

Alberta Office & Training Centre

Unit 107 – 7155, 57 Street SE Calgary - Alberta T2C 5B1

Quebec Office

118 - 6185 boul. Taschereau local 180 Brossard, Québe J4Z 0E4

Tel: (905) 669 1494

Toll Free: (877) 505 5003

Web: www.keesafety.ca

KEE ACCESS and KEE KLAMP are registered trademarks of Kee Safety Limited. Whilst every effort has been made to ensure the accuracy of the information contained in this brochure Kee Safety Group Ltd and/or its subsidiaries cannot be held responsible for any errors or omissions. Kee Safety Group Ltd and/or its subsidiaries reserve the right to alter or withdraw products without prior notice. Kee Safety Group Ltd and/or its subsidiaries accepts no responsibility for any loss or damage arising from improper use of their products.

©2023 Kee Safety Limited Ltd. All Rights Reserved.